Alberta Agricultural Industry Profile 2020

Albertan

Published by Labour and Immigration, Government of Alberta

This publication is issued under the Open Government Licence – Alberta (http://open.alberta.ca/licence). Please note that the terms of this licence do not apply to any third-party materials included in this publication.

Email: lbr.lfsanalyst@gov.ab.ca
In Edmonton: 780.422.4266
Long distance: 1.800.661.3753

This publication is available online at: https://www.alberta.ca/job-market-trends-profiles.aspx

Alberta Agriculture Industry Profile, 2020| Labour and Immigration © 2021 Government of Alberta | September 14, 2021 | ISBN 978-1-4601-5139-6

Contents

Overview	4
Section A: Business Environment	5
1. Employment and Unemployment	5
2. Industry Growth	5
3. Facts, Trends and Outlook	6
4. Size of Businesses, by industry	7
Section B: Human Resources Profile	8
1. Occupation Information	8
2. Demographics: Gender and Age	8
3. Wages and Salaries	9
4. Wage and Salary Information for Selected Occupations	10
Section C: Additional Information	11
Links to Industry Associations	11

Overview

The 2020 Industry Profile for the Agriculture industry provides statistics and trends in the labour market for this sector in Alberta. Topics include employment, unemployment, number of businesses, occupation, wages and demographics. All statistics provided are 12-month averages for the year. The statistics are from Statistics Canada's Labour Force Survey and the Alberta Wage and Salary Survey.

The Agriculture industry 1 in Alberta includes a variety of establishments or services such as:

- Crop production: farms, orchards, greenhouses, nurseries and other places that grow crops seeds (excluding forestry products)
- Animal production and aquaculture: ranches, farms, feedlots and other places that raise animals, produce animal products or fatten animals
- Fishing, hunting, and trapping activities: catching fish and other wild animals
- Agricultural support services for crop production and animal production

For more information, please see <u>Statistics Canada North American Industry Classifications System (NAICS) Canada 2017</u> for descriptions of industries.


Alberta Agriculture Industry Profile, 2020 | Labour and Immigration Classification: Public

¹ This is for North American Industry Classification System (NAICS) 2017 code 11: Agriculture, forestry, fishing and hunting which includes support activities for forestry 1153.

Section A: Business Environment

1. Employment and Unemployment

FIGURE 1: EMPLOYMENT AND UNEMPLOYMENT



Data Source: Statistics Canada, Labour Force Survey, Table: 14-10-0023-01 (formerly CANSIM 282-0008), 2020

Note: N/A denotes not-applicable. Employment share is obtained by dividing the number of employment in this industry by total employment in Alberta.

For more information on employment numbers or for a historical comparison, please go to <u>Labour Force Statistics</u> or <u>Statistics</u> <u>Canada</u>.

2. Industry Growth

- The Agricultural industry accounted for 2.0% of total employment in Alberta in 2020, a 0.1 percentage point decrease from 2019.
- Employment in this industry is expected to decrease at an average rate of 0.7% from 2020 to 2023.²
- The industry is expected to account for 1.9% of total employment in Alberta in 2021.
- The above projections were completed prior to the economic decline associated with the COVID-19 pandemic and therefore
 may not capture the economic conditions in the short term. However, the projections are expected to reflect long-term
 expectations of employment trends.

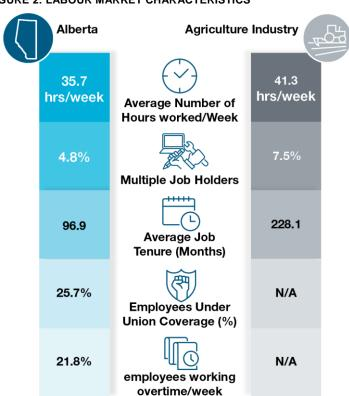
² Alberta Modified Canadian Occupational Projection System (COPS) Outlook 2019 – 2023, Industry Employment Outlook

3. Facts, Trends and Outlook

According to the most recent Statistics Canada's National Economic Accounts, the Agriculture industry accounted for approximately 2.2% of Alberta's Gross Domestic Product (GDP) in 2020, an increase from 1.7% in 2010. Between 2010 and 2020, this industry's contribution to Alberta's total employment declined from 2.5 % to 2.0%.

Total employment in the Agriculture industry (the total number of employees and self-employed people 15 years and over) in 2020 was 13.3% lower than its level in 2019. Over the last 10 years, employment in this industry decreased by 7,100 from 2010, a 14.3% drop. There were 42,500 people employed in the industry in 2020, of whom 76.5% were full time and 23.8% were part time.

FIGURE 2: LABOUR MARKET CHARACTERISTICS

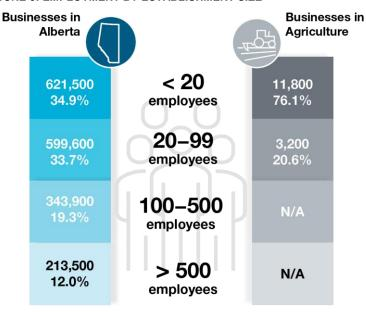


Data Source: Statistics Canada, Labour Force Survey, CANSIM Tables 14-10-0037-01 (formerly: CANSIM 282-0022), 14-10-0044-01 (formerly CANSIM 282-0031), 14-10-0055-01 (formerly CANSIM 282-0042), 14-10-0070-01 (formerly CANSIM 282-0078) and 14-10-0076-01 (formerly CANSIM 282-0084), 2020

Note: The percentage of multiple jobholders is obtained by dividing the number of multiple jobholders by total employment. This calculation method also applies to the percentage of employees under union coverage and the percentage of employees working overtime per week.

4. Size of Businesses, by industry

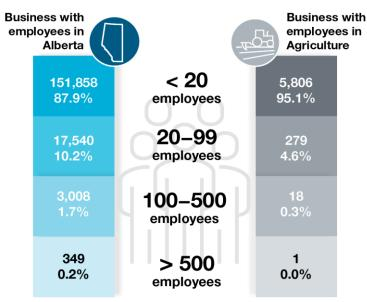
FIGURE 3: EMPLOYMENT BY ESTABLISHMENT SIZE



Data Source: Statistics Canada. Table: 14-10-0068-01 (formerly CANSIM 282-0076), 2020

Note: Statistics Canada's survey methodology for determining establishment size differs from the one it uses in the Labour Force Survey to determine total employment. As a result, the total number of employees by establishment size will not be the same as total employment in the industry, except by coincidence.

FIGURE 4: CANADIAN BUSINESS COUNTS, WITH EMPLOYEES



Data Source: Statistics Canada. Table: 33-10-0304-01, 2020.

Employment by establishment size is based on the Labour Force Survey and provides the number of employees by establishment size. Canadian business counts is compiled from the Business Register and provides counts of active business establishments by employment size ranges.

^{*} Percentages may not add up to 100 due to rounding

^{*} Percentages may not add up to 100 due to rounding

Section B: Human Resources Profile

1. Occupation Information

Some examples of occupations in the Agriculture industry include:

- · farm worker
- · dairy producer
- · greenhouse operator
- · animal care attendant
- beekeeper

For a complete listing of all occupations related to this industry, as well as detailed information on education and skill requirements, visit the <u>Alberta Occupational Profiles</u> webpage.

2. Demographics: Gender and Age

According to the Labour Force Survey, the gender breakdown in the Agriculture industry in 2020 was as follows:

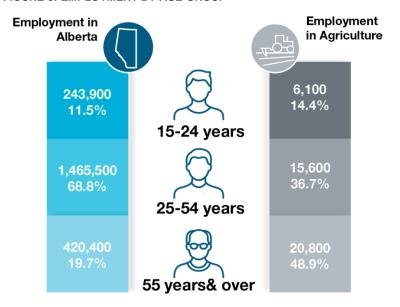




^{*} Percentages may not add up to 100 due to rounding

Overall in Alberta, women accounted for 45.9% and men made up 54.1% of total employment in 2020.

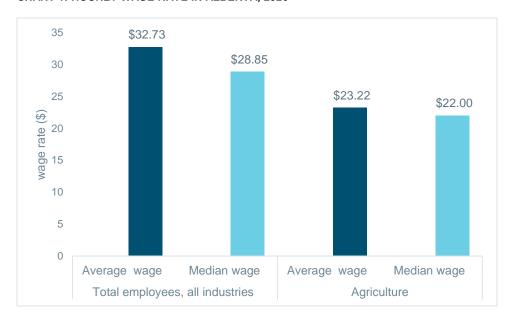
FIGURE 5: EMPLOYMENT BY AGE GROUP



Data Source: Statistics Canada, Labour Force Survey, CANSIM Table: 14-10-0023-01 (formerly CANSIM 282-0008), 2020 *Percentages may not add up to 100 due to rounding

3. Wages and Salaries

CHART 1: HOURLY WAGE RATE IN ALBERTA, 2020



Data Source: Statistics Canada, Labour Force Survey, CANSIM Table 14-10-0064-01 (formerly CANSIM 282-0072), 2020

Note: The average hourly wage is obtained by dividing the sum of the wages of all the employees by the total number of employees. The median hourly wage is that wage below which half the employees earn and above which half the employees earn.

4. Wage and Salary Information for Selected Occupations

FIGURE 6: WAGE AND SALARY BY OCCUPATION **Average Median Hourly Wage Annual Salary** Starting Overall Top \$20.00 \$24.00 \$40,928 General farm worker \$31.00 \$67,720 \$22.00 \$28.68 Managers in agriculture \$25.00 \$54,072 \$18.00 \$22.00 Agricultural service contractors

Data Source: 2019 Alberta Wage and Salary Survey (AWSS). The AWSS is done once every 2 years Note: Due to methodological changes, a direct comparison of survey results from different years is not recommended.

More information on wages and salaries is available <u>online</u>. For job descriptions, duties, skills and educational requirements of specific occupations in the Agriculture industry, visit the ALIS website.

Section C: Additional Information

Links to Industry Associations

- Alberta Agricultural Economics Association
- Alberta Chicken Producers
- Alberta Milk
- Alberta Pork
- Alberta Farm Fresh Producers Association
- G3 Canada Limited